## CQ Black Raspberry Açaí Jalapeño Mint Infused Water Lite

1/3 pouch recipe will fill our 3.5-gallon beverage dispenser twice

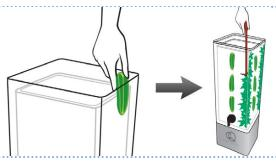
- 1 Ingredients
  - 1/3 Pouch of CQ Black Raspberry Açaí Orange Puree
  - 6 Jalapeños 12 slices
  - 14 Fresh Mint Stalks
  - 3 Gallons of Filtered Water
- 2 The Perfect Slice: Put away your chef knife

USING A SLICER OR MANDOLIN ONLY, cut a test slice and compare it to the CQ Slicer Key/Wand's handle. Adjust your slicer or mandolin until your slices match the thickness of the CQ Slicer Key/Wand. Once calibrated, slice up all ingredients as necessary.



3 Decorating the Beverage Dispenser

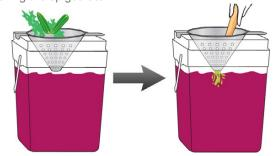
To set the insert in place, position a slice at each corner of the jar between the insert and the jar. Use the CQ Slicer Key/ Wand to push the slices all the way down. Decorate the rest of the jar using the CQ Slicer Key/Wand to position the remaining slices as shown in the picture.



Infusing the Water

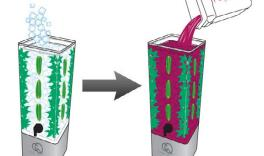
Using the CQ Slicer Key/Wand to measure the water level, fill the CQ Mixing Bucket with 3 gallons of cold, filtered water. Add 1/3 pouch of CQ Puree and stir. Next, place a metal strainer in the mixing bucket and muddle any remaining slices. This technique will ensure that no pieces end up blocking the spigot later.





5 Filling, Serving & Refreshing

Fill the beverage container to the top with ice cubes (about 10 lbs.) and add the CQ Infused Water. To refresh, add equal amounts of ice & CQ Infused Water.



CQ Infused Beverages, LLC

Subscriber Portal: account.cqbeverages.com

Phone: (877) 416-2646 • Email: support@cqbeverages.com